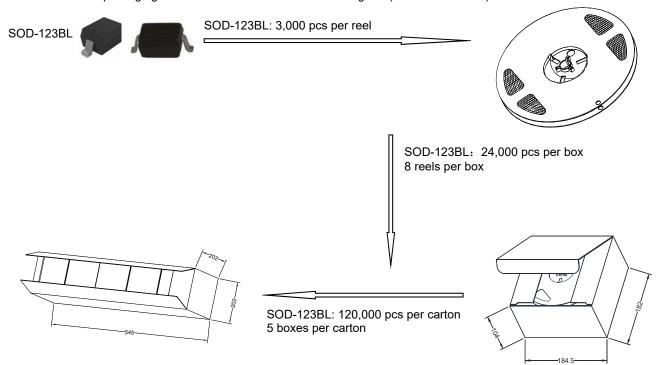
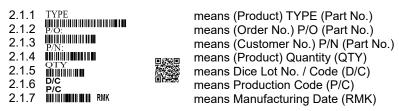
# Packaging Specification for 7" Reel SOD-123BL Diodes

1. The method of packaging and dimension are shown as below figure. (Dimension in mm)



#### 2. Label

2.1 The information of inner box label must be listed: (Description of a sample label)

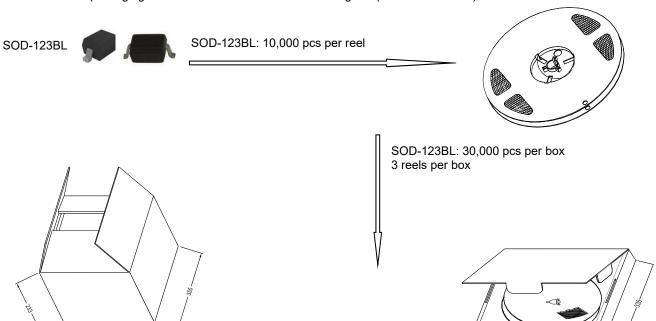


2.2 The information of carton label must be listed:

2.2.1 TYPE 2.2.2 QTY

# Packaging Specification for 13" Reel SOD-123BL Diodes

1. The method of packaging and dimension are shown as below figure. (Dimension in mm)

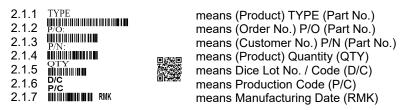


SOD-123BL: 150,000 pcs per carton

## 2. Label

2.1 The information of inner box label must be listed: (Description of a sample label)

5 boxes per carton



2.2 The information of carton label must be listed:

2.2.1 TYPE 2.2.2 QTY



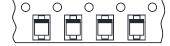
#### Tape and Reel Specifications and Packaging Specifications for Surface Mounted Mold Diodes

Embossed tape and reel is used to facilitate automatic pick and place equipment feed requirements. The tape is used as the shipping container for various products and requires a minimum of handling. The antistatic / conductive tape provides a secure cavity for the product when sealed with the "peel-back" cover tape.

- Two reel sizes available (7"and 13")
- SOD-123BL in 8 mm Tape
- · Used for automatic pick and place feed systems

Use the standard device title and add the required suffix as listed in the option table on the following page. Note that the individual reels have a finite number of devices depending on the type of product contained in the tape. Also note the minimum lot size is one full reel for each line item, and orders are required to be in increments of the single reel quantity.



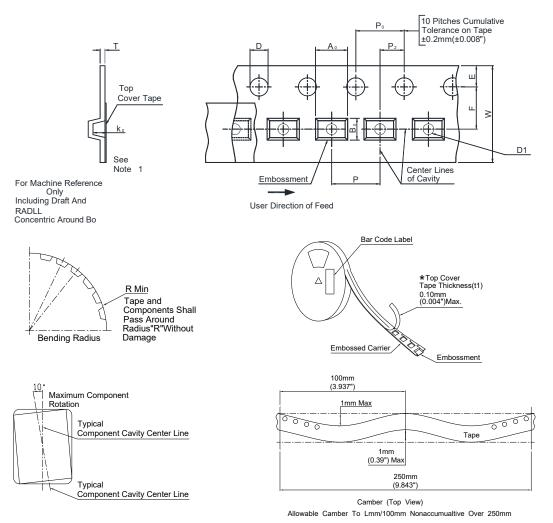




## EMBOSSED TAPE AND REEL ORDERING INFORMATION

Package	Tape Width	Pitch		Reel Size		Devices Per Reel and Minimum	
rackage	(mm)	mm	(inch)	mm	(inch)	Order Quantity	
SOD-123BL	8	4 ± 0.1	(0.157 ± 0.004)	178 330	(7) (13)	3,000 10,000	

## **Embossed Tape and Reel Data for SOD-123BL Carrier Tape Specifications**



#### Dimensions

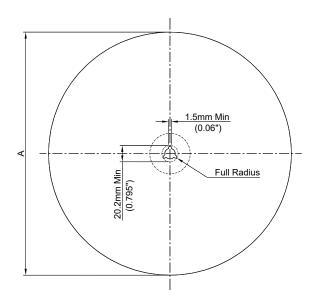
Billiototo											
Package	Tape Size	D	D1	E	F	Р	P <sub>0</sub>	$P_2$	R Min.	T Max.	W Max.
SOD-123BL	8 mm	1.5 +0.1 mm -0.0 (0.059")	1.3 mm Max (0.051")	1.75± 0.1 mm (0.069± 0.004")	3.5 ± 0.05 mm (0.138 ± 0.002")	4 ± 0.1 mm (0.157 ± 0.004")	4 ± 0.1 mm (0.157 ± 0.004")	2 ± 0.1 mm (0.079 ± 0.004")	25 mm (0.98")	0.25 mm (0.01")	8.3 mm (0.327")

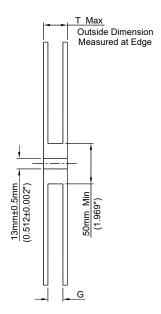
Metric dimensions govern-English are in parentheses for reference only.

Note 1:  $A_0$ ,  $B_0$ , and  $K_0$  are determined by component size. The clearance between the components and the cavity must be within 0.05 mm min. to 0.5 mm max.

The component cannot rotate more than 10° within the determined cavity.

# **Surface Mounted Reel Specifications**





Inside Dimension Measured Near Hub

Size	A (Max.)	G	T (Max.)	
8 mm	178 mm (7.007")	8.4 mm + 1.5 mm, -0.0	14.4 mm (0.56")	
	330 mm (12.992")	(0.33" + 0.059", -0.00)		

Reel Dimensions

Metric Dimensions Govern - English are in parentheses for reference only

Dated: 21/02/2022 Rev: 01